UTS SALES REPAIRS

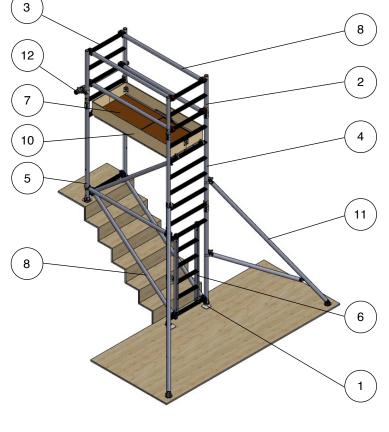
A SAFER WAY TO REACH NEW HEIGHTS

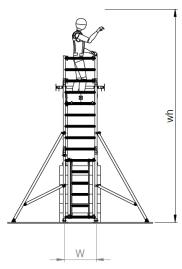
Stairwell Tower
1.5m Long x 0.7m Wide

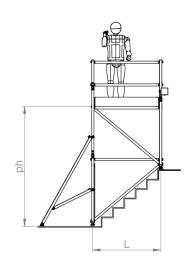
Working Height 4.8m Platform Height 2.8m

Tower Components

Item	Description	Quantity
1	100mm Adjustable Base Plate	4
2	0.75m 3 Rung Frame	1
3	1.0m 4 Rung Frame	1
4	1.5m 6 Rung Frame	1
5	1.5m Walkthrough Frame	2
6	Walkthrough Frame Ladder	1
7	1.5m Trapdoor Platform	1
8	1.5m Horizontal Brace	5
9	1.9m Diagonal Brace	3
10	Complete Toe Board Set	1
11	*S1 Stabiliser	0 or 2 or 4
12	*Wall Prop	2 or 1 or 0
13	Instruction Manual	1







550kg

* Please Note:

It is the users responsibility to complete a risk assessment and decided on which combination of stabilisers and stairwell braces to use e.g.:

- 4 stabilisers and no wall props
- 2 stablsers and 1 wall prop
- 0 stabilisers and 2 wall props

Technical information:

Base Dimensions: (L)1.5m X (W)0.7m

Maximum Platform Height (ph): 2.8m

Maximum Working Height (wh): 4.8m

Maximum Working Load Per Platform: 275kg

Maximum Working Load Per Tower: (including tower weight)

Weight: 101.1kg

01227 860085 Mon-Fri, 8am until 5pm For More Information:

info@towersandpodiums.co.uk

We reply within 1 hour

